

# Stylam Industries Limited

INVESTOR PRESENTATION

August 2019



### **Safe Harbor Statement**

This presentation and the accompanying slides (the "Presentation"), which have been prepared by Stylam Industries Limited (the "Company"), have been prepared solely for information purposes and DOES not constitute any offer, recommendation or invitation to purchase or subscribe for any securities, and shall not form the basis of or be relied on in connection with any contract or binding commitment whatsoever. The Presentation is not intended to form the basis of any investment decision by a prospective investor. No offering of securities of the Company will be made except by means of a statutory offering document containing detailed information about the Company.

This Presentation has been prepared by the Company based on information and data which the Company considers reliable, but the Company makes no representation or warranty, express or implied, whatsoever, and no reliance shall be placed on, the truth, accuracy, reliability or fairness of the contents of this Presentation. This Presentation may not be all inclusive and may not contain all of the information that you may consider material. Any liability in respect of the contents of or any omission from, this Presentation is expressly excluded. In particular, but without prejudice to the generality of the foregoing, no representation or warranty whatsoever is given in relation to the reasonableness or achievability of the projections contained in the Presentation or in relation to the bases and assumptions underlying such projections and you must satisfy yourself in relation to the reasonableness, achievability and accuracy thereof.

Certain matters discussed in this Presentation may contain statements regarding the Company's market opportunity and business prospects that are individually and collectively forward-looking statements. Such forward-looking statements are not guarantees of future performance and are subject to known and unknown risks, uncertainties and assumptions that are difficult to predict. These risks and uncertainties include, but are not limited to, the performance of the Indian economy and of the economies of various international markets, the performance of the wind power industry in India and world-wide, the Company's ability to successfully implement its strategy, the Company's future levels of growth and expansion, technological implementation, changes and advancements, changes in revenue, income or cash flows, the Company's market preferences and its exposure to market risks, as well as other risks. The Company's actual results, levels of activity, performance or achievements could differ materially and adversely from results expressed in or implied by this Presentation. The Company assumes no obligation to update any forward-looking information contained in this Presentation. Any forward-looking statements and projections made by third parties included in this Presentation are not adopted by the Company and the Company is not responsible for such third party statements and projections.


No responsibility or liability is accepted for any loss or damage howsoever arising that you may suffer as a result of this Presentation and any and all responsibility and liability is expressly disclaimed by the Management, the Shareholders and the Company or any of them or any of their respective directors, officers, affiliates, employees, advisers or agents.

# **Table of contents**

04 CORPORATE OVERVIEW

13 THE ROAD AHEAD

17 FINANCIAL SNAPSHOT



# Corporate Overview



# **About Stylam**

#### **COMPANY PROFILE**



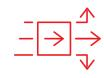
Incorporated in

1991



One of the emerging leaders in

Residential and industrial luxury decorative laminates



#### Key products include

- Decorative laminates
- Industrial laminates
- Fire-retardant laminates
- Restroom cubicles
- Exterior cladding



Has

2 plants

situated in Panchkula, Haryana



Has

~1,200

employees

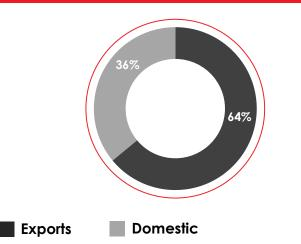


Present in

60+ countries

FINANCIAL SNAPSHOT - FY19	
Revenues (₹ crore)	461
EBITDA margin (%)	17%
Debt/Equity (x)	8.0
Interest coverage ratio (x)	5.5





# **About Stylam**



#### Mission Statement

To produce and continually develop quality products with highest possible standards. Stylam will always strive to service its customers with utmost integrity, and to their complete satisfaction. It is the company's goal to ensure its mission by continuous self improvement, growth in its operations and employees; while maintaining profitability to the benefit of its customers, employees, and community.



#### Value Statement



#### Design

Stylam offers the widest selection of patterns and finishes available to match the breadth of the customers' imagination and make design unique.



#### Performance

Stylam uses premium materials with high-quality standards to keep the designs pristine even in the most strenuous environments.



#### Service

Stylam has a large footprint with Asia's largest manufacturing facilities located at Panchkula, India & distribution centres all across globe to ensure timely delivery.



#### Community

Stylam is dedicated to giving back to the communities in which it resides by supporting local and national non-profit organisations with both funding and products.



#### **Sustainability**

Stylam is committed to preserving the environment and enhancing the quality of life for the communities that it serves.

# Stylam: Journey so far



- Company was incorporated
- Commenced commercial production of laminates



 Listed on the Bombay Stock Exchange (BSE)



 Recognised as 'Export House' by the Government of India



 Enhanced presence to become a pan-India player with a thriving exports market



 Name changed to Stylam Industries Limited





 Introduced a new product line of acrylic solid surfaces under the brand name 'Granex'





- Raised ₹51 crore through preferential route from Lighthouse Funds
- Started Asia's largest laminates manufacturing plant at Manak Tabra, Panchkula
- Became the first Indian company to manufacture restroom cubicles and lockers having a panel size of 1,860 mm x 4,320 mm under the brand name 'Cuboid'











- Established Fascia HPL exterior cladding pan-India and it became the top-selling brand
- Introduced a premium sub-brand 'VIOLAM'



 First Indian company to introduce HPL exterior cladding under the brand name 'Fascia'

# Manufacturing infrastructure

#### PLANT 1





Facility established in

1992

Laminates-manufacturing capacity

~4.5 million

#### PLANT 2





- · Asia's largest single-location laminates manufacturing infrastructure
- One of two units in India with capability to manufacture 6 ft. \* 14 ft. laminates

Facility established in

2017

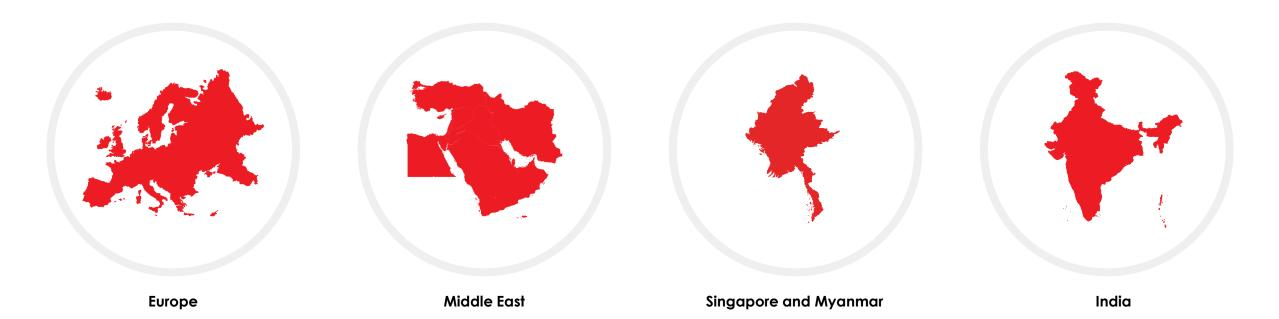
Laminates-manufacturing capacity

~6.5 million

# **Worldwide presence**

#### A WELL-KNOWN BRAND GLOBALLY

#### STYLAM IS PRESENT IN OVER 60 COUNTRIES



# **Stylam: Power brands**

















### **Board of Directors**

#### MR. JAGDISH GUPTA Managing Director

Mr. Jagdish Gupta has been instrumental in developing new business for the Company since its inception.

#### MR. MANIT GUPTA

Director

Mr. Manit Gupta is a chemical engineer and an MBA holder. He looks after the operational activities in the Company, including planning, marketing and sourcing of raw material.

#### MR. MANAV GUPTA Director

Mr. Manav Gupta is a computer engineer and an MBA holder. He looks after the activities relating to general administration and sourcing of raw material.

#### MR. SACHIN BHATLA

**Director - Technical** 

Mr. Sachin Bhatla holds a B. E. (Mechanical) degree and has over 23 years of experience in the laminates industry at different levels of management.

### MR. SATPAL GARG Independent Director

Mr. Satpal Garg is a successful entrepreneur with experience in building, scaling and running businesses.

#### MS. SONIA GOYAL Independent Director

Ms. Sonia Goyal is an Independent Director of the Company.

#### MS. RENU SOOD

**Independent Director** 

Ms. Renu Sood is an Independent Director of the Company and has substantial experience in the field of infrastructure

#### MR. ASHUTOSH SARDESAI

**Nominee Director** 

Mr. Ashutosh Sardesai is a Nominee Director on the Board of the Company on behalf of Lighthouse Funds.

#### DR. PURVA KANSAL

Additional Director

Dr. Purva Kansal has done PhD from the University Business School, Punjab University, Chandigarh. She has also earned an FDP certification from IIM Ahmedabad. Dr. Kansal, has more than 15 years of experience in area of research methodology and strategic management

### **Accreditations**



**ISO 9001:2015** certified, which shows the integrity, quality and reliability of the Company



All products are **GREENGUARD** certified



Received ISO-14001 and OHSAS-18001 certifications from the ECA



Certified by the Forest Stewardship Council (FSC)



Only company in India that offers certified **fire-retardant laminates** 



Certified by **ETB** for compact exterior and interior laminates



Received ISI Certification as per **IS:2016-1995** from the Bureau of Indian Standards for thin laminates with 0.8-1.0 mm thickness



First Indian laminates to get **CE certification** 



Recognised for 'environmentally-improved lowemission, low-toxicity' high-pressure laminates by the **Singapore Green Labelling Scheme Secretariat** 




Recognised as **Star Export House** by the Government of India



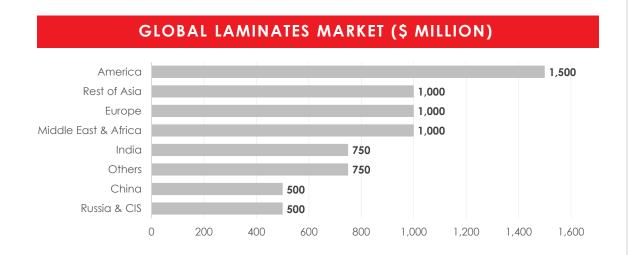
Recognised by **Financial Times** and **Statista** as one of the FT 1000 High-Growth Companies Asia-Pacific 2018

# The Road Ahead



# Stylam: Well-positioned to capitalise on macro-growth opportunities

# Global laminates market is estimated to grow at 5.5% CAGR from 2016 to 2023 and reach \$8 billion



# Rising formalisation in the domestic market is likely to benefit organised players

DYNAMICS OF THE INDIAN LAMINATES MARKET					
Market size	₹5,000 crore				
Exports	₹1,050 crore				
Domestic market	₹3,950 crore				
Organised	₹2,560 crore				
Unorganised	₹1,390 crore				

Source: India Laminates - Structural Growth Drivers in Place (Initiating Coverage) - Report by Anand Rathi

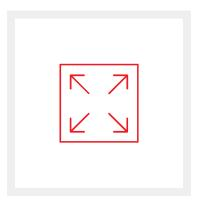
# **Stylam: Growth strategy**



Enhance market share in the domestic market



Focus on innovation to launch products with differentiated finishing and sizes



# Capacity expansion; total of ₹ 40 crore

- Install a hot coating line for value added products like high gloss laminates
- Expand capacity for regular size Laminates
- Install a line for prelam



# Business consolidation and foray into new segments:

- Business consolidation with associate concern Golden Chem-tech
- Entry into acrylic solid surface panels, better known as artificial marble/ Corian and polyester sheets

# **Stylam: Investment case**

#### Strong brand recall

- Strong brand recall across India and in 60+ export markets
- The 'STYLAM' brand comprises over 1,200 designs, textures, colours and finishes
- Winner of Power Brands Rising Star Award 2016

#### Diversified product portfolio

- Offers products across decorative laminates, high-pressure laminates, exterior cladding, exterior floor boards and cubicles segments
- Introduced acrylic solid surfaces in 2018

#### Consistent financial track record

 Achieving profitable growth has been a key focus area for the Company

5-year CAGR

**Revenue: 20.0%** 

Net profit: 38.9%

#### Healthy growth prospects

 Capacity expansion to aid Stylam's growth in both domestic and international markets

# **Current capacity** 11 million

# Value accretion post amalgamation of Golden Chemtech Ltd.

- Received SEBI approval for amalgamation of Golden Chemtech Ltd. with Stylam Industries Ltd.
- Commenced commercial production of acrylic solid surfaces under the brand name 'Granex'
- The amalgamation is expected to be value-accretive due to diversification of products offered by Stylam

# Financial Snapshot



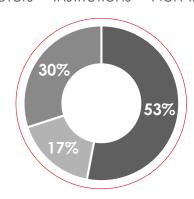
# **Rewarding investors**

CAPITAL MARKET DETAILS						
BSE Scrip Code	526951					
Bloomberg Code	SYIL IN					
GICS Sector	Forest Products					
Market Cap*	₹437 crore					
Face Value	₹10					
52-week High*	₹890					
52-week Low*	₹461					

<sup>\*</sup> As on 12th August, 2019

#### **SHAREHOLDING PATTERN**

■ Promoters ■ Institutions ■ Non-Institutions



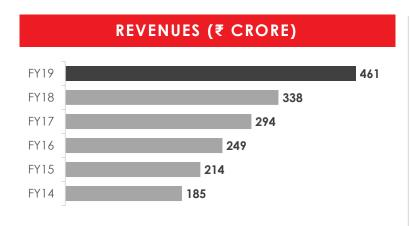
As on 30th June, 2019

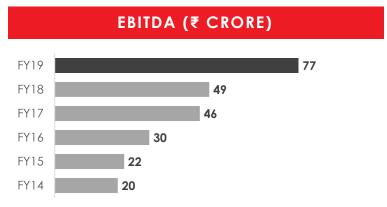
INSTITUTIONAL INVESTORS	STAKE
Lighthouse Funds	12.9%
Sundaram Alternative Opportunities Fund	2.1%

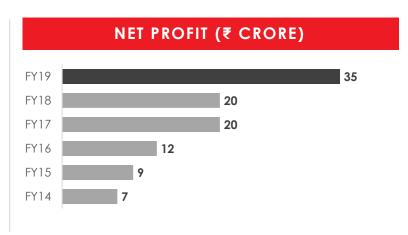


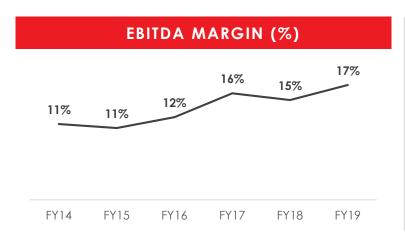
Closing price and Sensex as on 11th Aug 2016 have been indexed to 100; last closing prices as on 9th Aug 2019

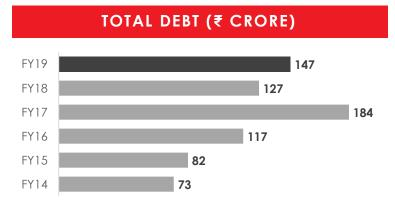
# **Summary financials**

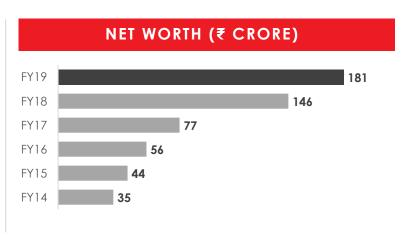












# **Quarterly results**

PARTICULARS	Α	NNUAL		GROWTH		GROWTH QUARTER				GROWTH	
	FY17	FY18	FY19	FY18	FY19	Jun 2018	Mar 2019	Jun 2019	QoQ	YoY	
Net Sales (₹ crore)	294	339	461	15%	36%	108	125	113	-10%	5%	
EBITDA (₹ crore)	46	50	77	8%	55%	17	21	17	-19%	-2%	
EBITDA MARGIN	16%	15%	17%			16%	17%	15%			
PAT (₹ crore)	20	21	35	2%	71%	7	9	7	-24%	-6%	
PAT MARGIN	7%	6%	8%			7%	7%	6%			

## **Annexure: Laminates-manufacturing process**

#### The typical laminatesmanufacturing process comprises:

- Preparation and loading of resin to the dipping tray at the impregnator
- Squeezing of impregnated paper (craft/design)
- Travelling of the impregnated paper in drying chambers
- Cutting sheets to the desired sizes
- Stacking/ Kraft pack making/ design assembly
- Loading in press/ hydraulic pressure application/ heating, cooling and releasing of hydraulic pressure
- Unloading from press
- Trimming, sanding, wrapping and packing as per order

