

Ref. No.: SIL/BSE/2021-22/15072021

Dated: 15.07.2021

The President
Corporate Relation Department,
Bombay Stock Exchange Limited,
Phiroze Jeejeebhoy Towers,
25th Floor, Dalal Street,
Mumpai-400001

BSE Scrip Code: 526951

Trading Symbol: STYLAMIND

Sub: Investor Presentation for the Quarter ended on 30th June 2021

Dear Sir/Mam,

Pursuant to Regulation 30 of SEBI (Listing Obligations and Disclosure Requirements) Regulations, 2015, please find enclosed the Presentation for the Quarter ended on 30th June 2021.

Please take the same on record

Thanking You,

For Stylam Industries Limited

Karan Mehra

Company Secretary and Compliance Officer



STYLAM INDUSTRIES LIMITED

INVESTOR PRESENTATION

Q1FY22 - JULY 2021

Table of Contents



03 | CORPORATE OVERVIEW

04 | PRODUCT PORTFOLIO

07 | INFRASTRUCTURE & PRESENCE

10 | MARKETING INITIATIVES

11 CERTIFICATIONS & AWARDS

13 | FINANCIAL UPDATES

23 | VISION 2025

24 | SHAREHOLDERS VALUE CREATION



Corporate Overview



- Stylam Industries is the one of the fastest growing companies in the high-quality decorative laminates and allied products industry.
- We operate Asia's largest single location laminate manufacturing plant with a diverse product portfolio, catering to a wide range of customer preferences, built with over 29 years of experience in the industry.
- We are a pioneer in India for introducing the PU+ Lacquer Coating process thereby producing high quality, high value-add laminate finishes. Apart from laminates, we have state of the art technologies and manufacturing facilities for Solid Acrylic Surfaces and Panels.
- We also diversified into a new segment and added a short cycle press capacity for lamination of impregnated paper on Medium Density Fiber (MDF) panels.
- About two-third of our revenues are derived from exports to over 65 countries; the balance being derived from our presence across the Indian subcontinent.

Diversified Product Portfolio (1/3)





Stylam laminates have set benchmarks in the past because of the unique design range and consistently high quality.



FASCIA brings a unique façade system, manufactured using special quality resins, thereby providing effective weather protection.



CUBOID - modular restroom and locker cubicle systems. The range has been crafted with the finest materials and highest quality of fixtures and fittings.



Granex Solid Surfaces is an extremely versatile product - tough, durable, non-porous and repairable, that can be customized to integrate seamlessly.



Marvella Solid Surfaces; the perfect recipe for an exquisite décor. These surfaces offer unseen and spellbinding patterns along with long-lasting sturdiness.



Anti-Fingerprint Laminates are used in the most demanding interior design applications. A unique technology during manufacturing ensures that finger marks are almost never visible.



GLOSSPRO+ Laminates are crafted with State-of-the-art machines having a cutting-edge German Technology. The brilliance of gloss shall stay through years without any signs of wearing out.

ANTI-BACTERIAL & ANTI-FUNGIE LAMINATES



Anti-bacterial & Anti-fungie Laminates are intended for applications where there is a need for additional protection on the surfaces against bacteria/fungie.

Diversified Product Portfolio (2/3)





What makes UNICORE unique is the identical colour of the decorative surface and its core layers as well.



Digital Laminates have just the features everyone has needed. A whole new world of creative and quality laminates among customized designs.





Stylam Synchro Laminates have the real feel of wood and an elegant natural look while carrying all advantages of a laminate.

CHEMICAL RESISTANT LAMINATES



Plus Guard Stylam Laminate provides a highly durable surface in lab conditions and has better abrasion and scratch resistance.

POST FORMING LAMINATES

Post Forming Laminates enhance the decorative property of the edges of any regular laminate by ensuring no seams around the corners and a smooth, evenly laminated surface.





Magnetic Laminates have a strong magnetic effect and can be written on with chalks or special board markers. They are ideal for a wide variety of applications.

MIRROR SHIELD LAMINATE

Mirror laminates are considered ideal for adding flair to light duty, horizontal or vertical applications. They can be used on walls, furniture, retail fixtures, signages, exhibits and display areas.

CHALK BOARDS & MARKER BOARDS


Chalkboard Laminate is the perfect solution for any space or application that demands a durable and affordable writing surface.

Diversified Product Portfolio - Multiple Applications (3/3)

















Manufacturing Infrastructure: One of the largest in Asia (1/2)









Manufacturing Infrastructure: State of the Art Facilities (2/2)



- Stylam operates one of the largest single location laminate manufacturing plants in Asia, spread across 44 acres having an annual capacity of 14.3 mn sheets.
- We are a Global Pioneer for the 'Hot Coating Process' of PU+ Lacquer coating on thin laminates. This one-of-a-kind Hot Coating Process machine is made with a patented technology by KLEIBERIT and BARBERAN.
- We are also a Pioneer in India for Solid Acrylic Surfaces, setting up the first production line to manufacture these products in India.
- We recently received a Certification from NSF International, USA for our Solid Acrylic Surface products
- Over 1,200 employees devote themselves to Stylam and its vision with a smile daily.

Strong Global & Domestic Presence



Well penetrated globally as well as a wide domestic presence



Global presence in over 65 countries across Europe, Middle & Far East, the Americas (North and South), Asia, Africa and other geographies;

Increasing domestic presence across the country.

Marketing Initiatives











Recent Certifications



• Stylam's status has been upgraded to "**Three Star Export House**" from the earlier "Two Star Export House" as per the Foreign Trade Policy provisions.

 NSF International, USA recognized and certified Stylam authorizing the Company to bear the NSF mark.

 Our Company is certified under the AEO programme (Authorized Economic Operator) by the Indian Customs.

Awards & Recognitions



























"Over the last three decades we have strived to achieve our dream which has been a constant endeavor. We aim to improve each day and these recognitions motivate us to aim higher and perform better."

The ISO 9001:2015 certification is a hallmark of integrity, quality and reliability. The design and efficiency of the laminates have earned us the CE Marking Award.

Stylam takes pride in being recognized as:

- Export House by the Government of India, meeting all the quality, safety and green standard requirements while operating as a responsible corporate citizen.
- Precognised by Financial Times and Statista as one of the FT 1,000 High-Growth Companies Asia-Pacific 2018.
- hounderright Honored with the Power Brands Rising Star Award 2016.
- Yellonoured by the Renewable Energy Department for commendable work in adopting energy conservation measures under the L.T. Industry Category.

Summary Financial Performance (Consolidated)

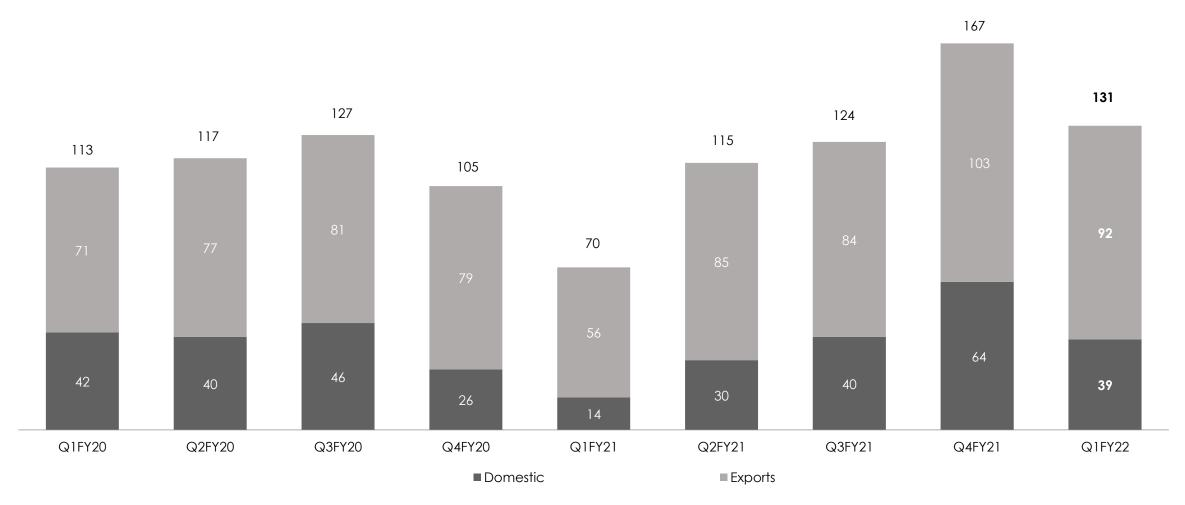


(₹ crore)	Q1FY22	Q2FY22	Q3FY22	Q4FY22	YTD FY22
Net Revenue	131	-	-	-	131
EBITDA	26	-	-	-	26
PAT	14	-	-	-	14

(₹ crore)	Q1FY21	Q2FY21	Q3FY21	Q4FY21	FY21
Net Revenue	70	115	124	167	476
EBITDA	15	24	25	31	95
PAT	6	14	12	23	55

Quarterly Sales Performance





Figures in ₹ crore unless mentioned otherwise

Profit and Loss (Consolidated)



(₹ crore) Net Revenue	Q1FY22 131	Q4FY21 167	Q1FY21 70	YTD FY22 131	FY21 476
	69	89	37	69	247
Material Consumption Contribution	62	78	33	62	229
Contribution Margin (%)	47.2	46.7	47.1	47.2	48.2
Commonion Margin (78)					
Employee Expenses	12	13	6	12	38
Other Expenses	24	34	12	24	96
EBITDA	26	31	15	26	95
EBITDA Margin (%)	20.0	18.5	20.7	20.0	20.0
Other Income	0	4	0	0	5
Finance Costs	2	1	2	2	6
Depreciation and Amortization	6	6	5	6	23
Less: Exceptional Items	-	-	-	-	-
PBT	19	28	8	19	71
PBT Margin (%)	14.6	16.6	10.6	14.6	14.8
Tax Expense	5	5	2	5	16
PAT	14	23	6	14	55
PAT Margin (%)	10.6	13.7	8.0	10.6	11.5
Sheets Sold (# mn)	1.8	2.3	1.1	1.8	6.8

Balance Sheet (Consolidated)

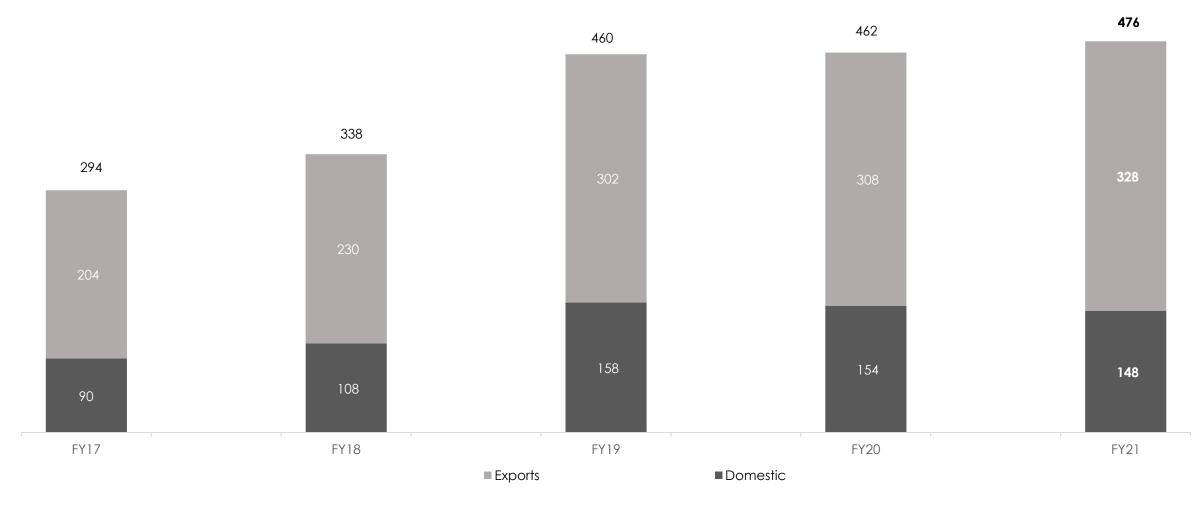


ASSETS (₹ crore)	Q1FY22	FY21	LIABILITIES (₹ crore)	Q1FY22	FY21
Fixed assets	187	188	Equity share capital	8	8
Capital work in progress	-	-	Other equity	265	251
Investment in property	-	-	Net Worth	273	260
Other non-current assets	4	6	Long term borrowings*	33	38
Total non-current assets	191	193	Short term borrowings	49	21
Inventory	99	72	Total Debt	82	59
Trade receivables	95	99	Trade payables	40	51
Cash and bank	10	15	Other current liabilities	15	16
Other current assets	37	27	Other non - current liabilities	22	21
Total current assets	241	213	Total liabilities	77	88
Total assets	432	407	Total equity and liabilities	432	407

Note - *Long Term Borrowings include current maturities

Historical Sales Performance

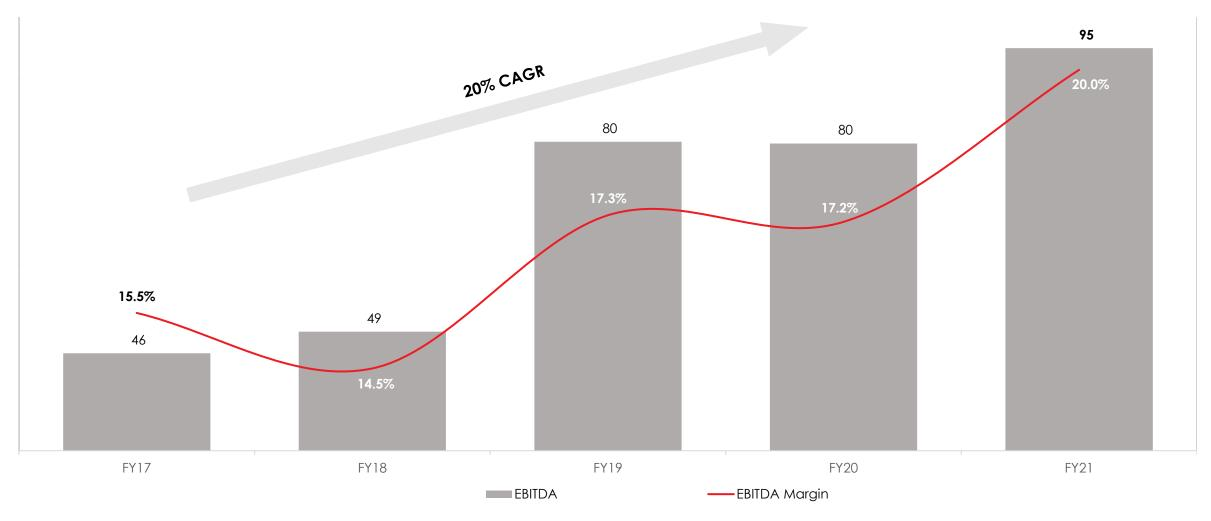




Figures in ₹ crore unless mentioned otherwise

Improving Margin Profile

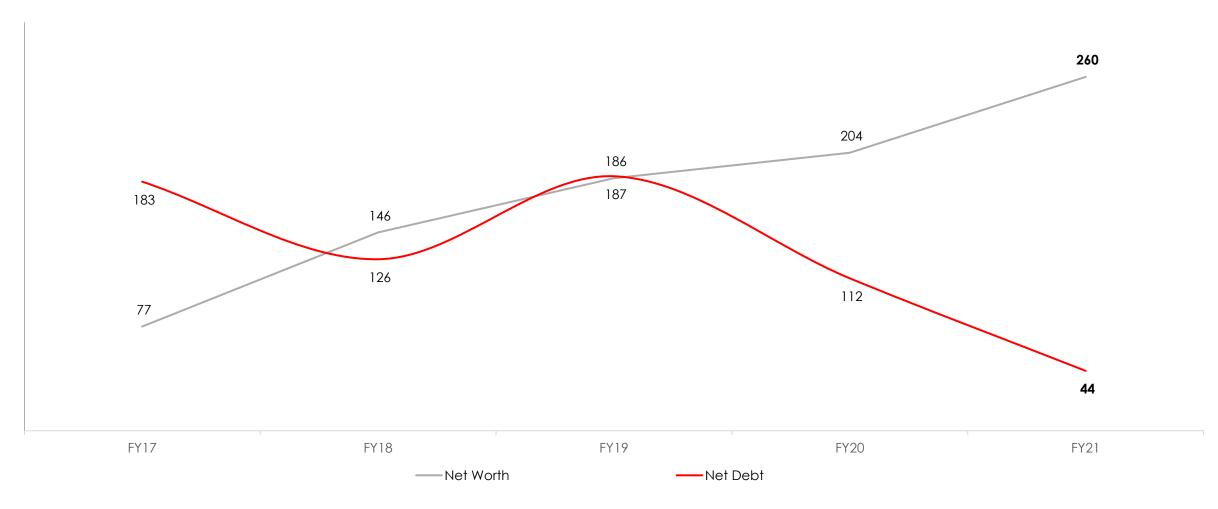




Figures in ₹ crore unless mentioned otherwise

Balance Sheet Transformation



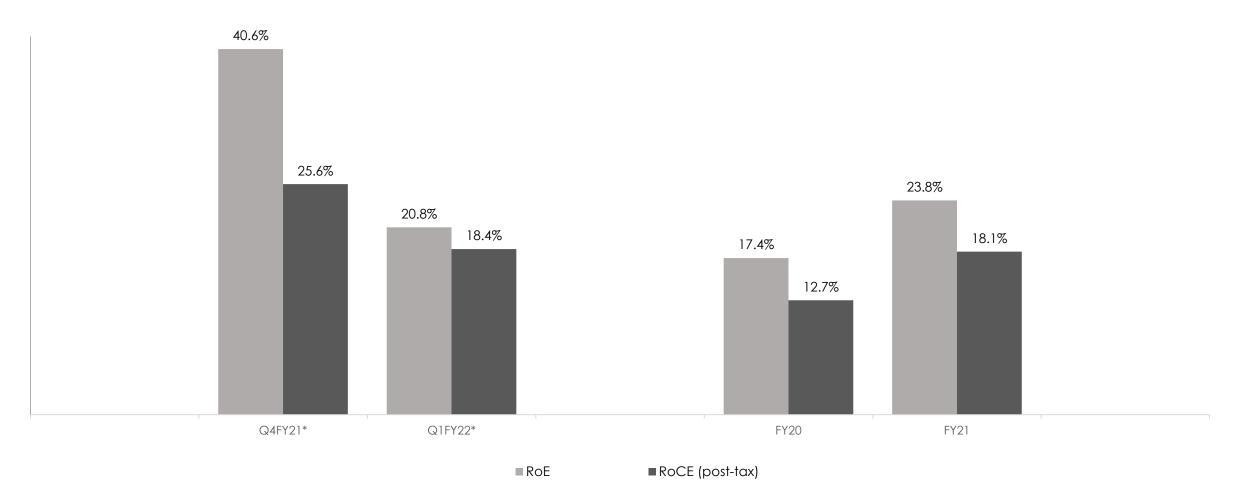


Figures in ₹ crore unless mentioned otherwise

Improving Return Profile



2 0



Note – RoE and RoCE for FY20 has been computed without considering exceptional item for better comparison; *Q4FY21 and Q1FY22 RoE and RoCEs are on an annualised basis.

Review of Financial Performance (Q1FY22)



- The impact of the Second COVID-19 wave was witnessed in the global economic activity along with a deeper impact on the Indian subcontinent.
- Despite the second wave; our business was buoyed by our global presence (70% export contribution in Q1FY22)
 which witnessed a relatively slower decline (10% QoQ) as compared to the domestic markets which faced more
 stringent lockdowns and declined 39% QoQ.
- Overall sales for the quarter were INR 131 crore; an 86% YoY growth, but a 21% QoQ decline.
- Stylam sold 1.8 million sheets of laminates during the quarter (vs. 1.1 million in Q1FY21). Per sheet average realizations vary based on the product mix during the period.
- A slight correction in raw material prices (particularly paper cost during June 2021) enabled us to improve our gross margins by 50 bps from 46.7% in Q4FY21 to 47.2% in Q1FY22.
- Further, checks on manufacturing and logistics costs along with other efficiencies assisted in improving our EBIDTA margin to 20.0% for the quarter (vs. 18.5% in Q4FY21), sustaining full year 2021 margins. EBITDA for the quarter was INR 26 crore.
- Normal production levels during the quarter coupled with slower domestic dispatches impacted by the pandemic resulted in a slight build up of inventory. Working capital cycle stood at 95 days (vs. 91 days for FY21) which should normalize going forward

Update: Foray into Plywood



- The global Plywood market is estimated at USD 43 billion in 2020 and is projected to reach USD 58 billion by 2026.
- The Indian Plywood market is estimated at approximately INR 25,000 crore (as per Plyreporter) as compared to other panels (MDF, Particle board etc.) which is about INR 6,000 crore.
- India is predominantly a Plywood consuming market with the mix of Plywood to other panels (MDF, PB etc.) being about 80:20.
- Given the long-term thesis and the recent pick-up in construction activity, home renovations and the building materials sector as a whole, we are confident of setting up and scaling this new vertical.
- Stylam received an approval from the Board on the 27th of May 2021 to expand into the Plywood segment with an estimated outlay of upto INR 60 crores.
- Consequently, the Company set up a wholly owned subsidiary, Stylam Panels Limited with an authorized capital of INR 2 crores with a face value of INR 10 each.
- The Company envisages its entry into the premium plywood segment in addition to the mass consumption market and the industrial commercial segment.

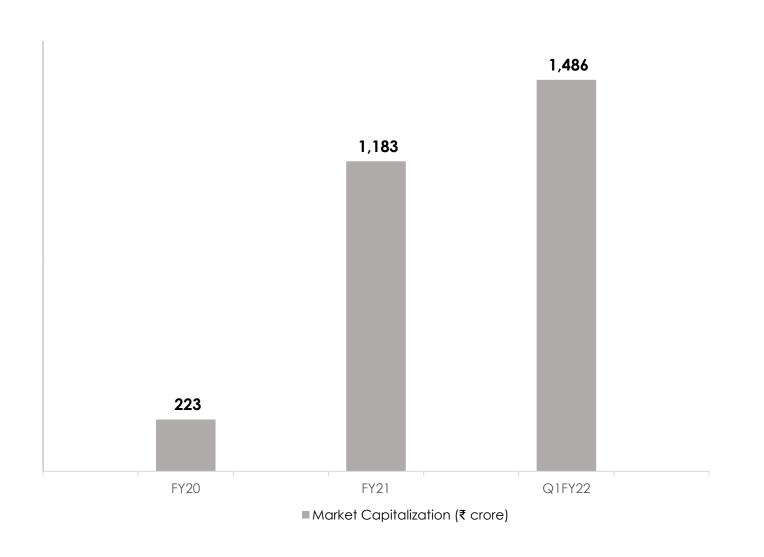
Vision 2021-2025



- Increase capacity utilisation on the back of completed expansion (capacities in place to double revenues).
- Improve and enhance share of value-add products in the product mix as well as expanding the product range.
- Strengthen domestic presence with a deeper reach and penetration and creation of a strong brand.
- Expand coverage across newer exports regions along with increasing business with existing partners.
- Setting up the Plywood manufacturing facility Stylam Panels Limited incorporated
- On track to be net debt free by the end of fiscal 2022.

Value Creation for Shareholders





- During Q4FY21, the Company completed its sub-division of shares (i.e. share split).
- One share with Face Value INR 10 was split into two shares of INR 5 each.
- The total outstanding shares of the company increased from 84,74,030 to 1,69,48,060.
- The Board has approved its first dividend in the last 10 years.
- Current Market Capitalization is INR 1,511 crore.

Safe Harbor Statement



This presentation and the accompanying slides (the "Presentation"), which have been prepared by Stylam Industries Limited (the "Company"), have been prepared solely for information purposes and DOES not constitute any offer, recommendation or invitation to purchase or subscribe for any securities, and shall not form the basis of or be relied on in connection with any contract or binding commitment whatsoever. The Presentation is not intended to form the basis of any investment decision by a prospective investor. No offering of securities of the Company will be made except by means of a statutory offering document containing detailed information about the Company.

This Presentation has been prepared by the Company based on information and data which the Company considers reliable, but the Company makes no representation or warranty, express or implied, whatsoever, and no reliance shall be placed on, the truth, accuracy, reliability or fairness of the contents of this Presentation. This Presentation may not be all inclusive and may not contain all of the information that you may consider material. Any liability in respect of the contents of or any omission from, this Presentation is expressly excluded. In particular, but without prejudice to the generality of the foregoing, no representation or warranty whatsoever is given in relation to the reasonableness or achievability of the projections contained in the Presentation or in relation to the bases and assumptions underlying such projections and you must satisfy yourself in relation to the reasonableness, achievability and accuracy thereof.

Certain matters discussed in this Presentation may contain statements regarding the Company's market opportunity and business prospects that are individually and collectively forward-looking statements. Such forward-looking statements are not guarantees of future performance and are subject to known and unknown risks, uncertainties and assumptions that are difficult to predict. These risks and uncertainties include, but are not limited to, the performance of the Indian economy and of the economies of various international markets, the performance of the wind power industry in India and world-wide, the Company's ability to successfully implement its strategy, the Company's future levels of growth and expansion, technological implementation, changes and advancements, changes in revenue, income or cash flows, the Company's market preferences and its exposure to market risks, as well as other risks. The Company's actual results, levels of activity, performance or achievements could differ materially and adversely from results expressed in or implied by this Presentation. The Company assumes no obligation to update any forward-looking information contained in this Presentation. Any forward-looking statements and projections made by third parties included in this Presentation are not adopted by the Company and the Company is not responsible for such third-party statements and projections.

No responsibility or liability is accepted for any loss or damage howsoever arising that you may suffer as a result of this Presentation and any and all responsibility and liability is expressly disclaimed by the Management, the Shareholders and the Company or any of them or any of their respective directors, officers, affiliates, employees, advisers or agents.

THANK YOU

For further information, please contact

MR. SANJEEV VAID, CFO

Phone: +91 75080 09976

Email: sanjeev.vaid@stylam.com

REGISTERED OFFICE: SCO 14, Sector-7C, Chandigarh
Plant 1: Plot No. 191, Industrial Area-1, Panchkula, Haryana
Plant 2: Village Manak Tabra, Ramgarh-Raipur Rani Road, Distt. Panchkula, Haryana
Website: www.stylam.com